MILEFS Transportation

IL&FS Transportation Networks Limited Analyst Presentation – May 2017



May 29, 2017



This presentation has been prepared solely by IL&FS Transportation Networks Limited ("ITNL") and does not constitute a prospectus or placement memorandum or an offer to acquire any securities. This presentation or any other documentation or information (or any part thereof) delivered or supplied does not and should not be deemed to constitute an offer.

No representation or warranty, express or implied is made as to, and no reliance should be placed on, the fairness, accuracy, completeness or correctness of such information or opinions contained herein. The information contained in this presentation is only current as of its date. Certain statements made in this presentation may not be based on actual historical information or facts, and may be "forward looking statements", including without limitation those relating to the general business plans and strategy of ITNL, its future financial condition and growth prospects, future developments in its industry and its competitive and regulatory environment, and any other statements which contain words or phrases such as 'will', 'expected to', 'horizons of growth', 'strong growth prospects', etc., or similar expressions or variations of such expressions. These forward-looking statements involve a number of risks, uncertainties and other factors that could cause actual results, opportunities and growth potential to differ materially from those suggested by the forward-looking statements. These risks and uncertainties include, but are not limited to risks with respect to ITNL's growth, business and the industry that it operates within.

ITNL reserves the right to alter, modify or otherwise change in any manner the content of this presentation, without obligation to notify any person of such revision or changes. This presentation cannot be copied and disseminated in any manner.

With references to projects and project companies, short names and brief descriptions are used which may not be representative of the actual description of the project or the name of the project company. These are used for brevity in the presentation and any person accessing such information may get further details of such project or project companies from other data available on the website of the company or other publicly available data

No person is authorized to give any information or to make any representation not contained in and not consistent with this presentation and, if given or made, such information or representation must not be relied upon as having been authorized by or on behalf of ITNL



In this presentation...

- Company Overview
- Portfolio Road Projects
- Operational Highlights
- Financing Highlights
- Road Sector Opportunity
- Project Pipeline
- Order Book
- P&L Account Highlights
- Standalone Revenue & Expense
- Consolidated Revenue & Expense
- Revenue Collection On Operational Road Projects

- BOT Toll Revenue Growth
- Awards & Accolades
- IL&FS Strong Parentage
- Board of Directors
- Road Projects
- Glossary

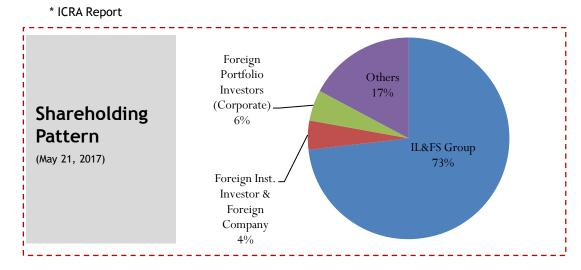
Company Overview

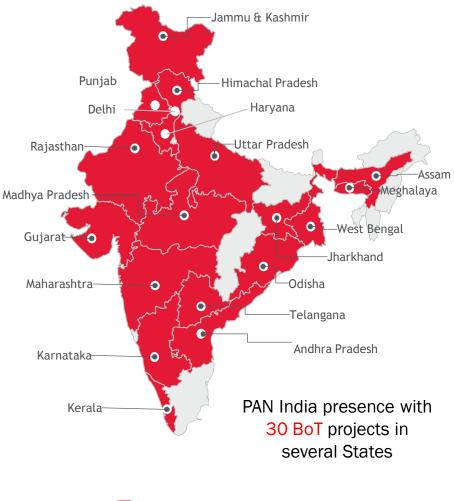
- IL&FS Transportation Networks Limited (ITNL) is a leading surface transportation infrastructure company and the largest private sector BoT road operator (in terms of lane kilometer) in India*
- ITNL has a pan India presence with projects in several states in India

▲IL&FS Transportation

IL&FS Transportation Networks Limited

- Promoted by Infrastructure Leasing and Financial Services Limited (IL&FS) in the year 2000
- ITNL has 14,016 lane km under its road assets portfolio comprising a mix of Toll & Annuity based projects
- Has presence in other sub sectors viz. mass rapid transport system, urban transportation infra system, car parking and border check post systems
- ITNL's International operations are primarily in the road segment and spread across Spain, Portugal, Latin America, UAE and China

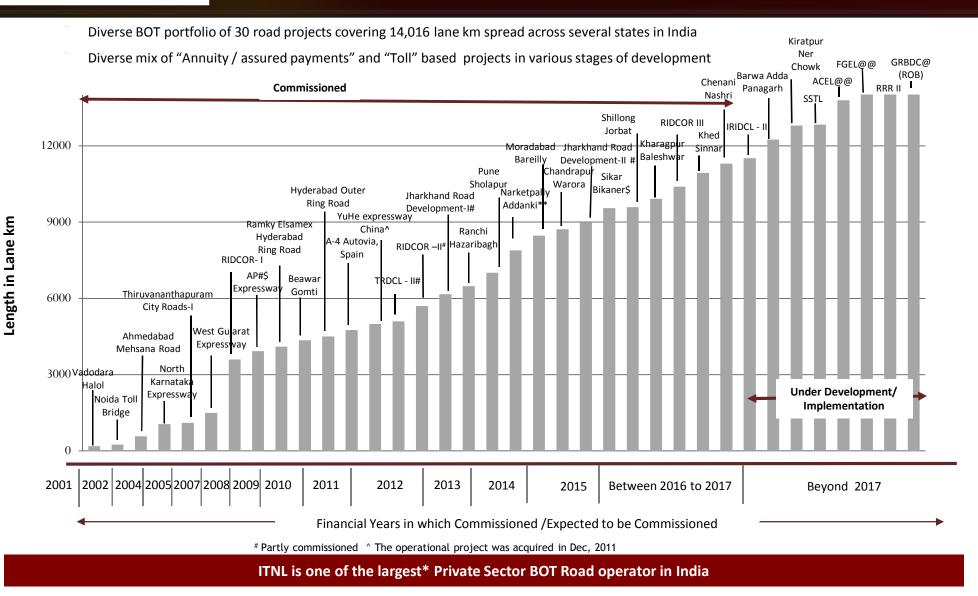




States with ITNL Presence

LEFS Transportation

Portfolio: Road Projects



As per ICRA Report - Aug 2015; ** Received Provisional Completion Certificate as on January 02, 2014 @Appointed date / Financial closure yet to be finalised.

@@ SPV formation / Appointed Date / Financial closure pending \$ Have received PCC as on October 10, 2015 #\$Divested 100% Stake

4

Operational Highlights

- Of our 35 total projects, operational projects are 27 (23 road projects)
- Total road lane kms: **14,016 lane kms**
- Received commercial operation date (COD) for:
 - Chenani Nashri Tunnelway Ltd (CNTL) March 8, 2017
 - Khed Sinnar Expressway Ltd (KSEL) January 31, 2017
 - Rapid Metro South Extension Ltd (RMGSL) March 31, 2017
- Commenced construction in GRBDCL, JIICL, ACEL and FSEL
- 4 EPC projects with a total project cost of ₹ 920 crores
- Received Letter of Award for:
 - 2 combined package projects in Madhya Pradesh with a total project cost of ₹ 374 crores
 - I project in Madhya Pradesh with a total project cost of ₹ 175 crores
- Order Book (proportionate to our stake) currently stands at (i) BOT ₹ 11,810 crores, (ii) EPC ₹ 541 crores and (iii) International \$ 257 million



Operational highlights

6

Mr. Narendra Modi has inaugurated India's longest highway tunnel, Chenani Nashri Tunnelway Ltd on April 2, 2017



- Length of tunnel: **9Km**
- Annuity: ₹ 635 crores
- Commercial operations date: March 8, 2017



Operational highlights

Khed Sinnar Expressway Limited



- Length of road: 557 Lane km
- Commercial operations date: January 31, 2017
- Toll Project with staggered Toll Plazas

Rapid Metro Gurgaon South Extension Limited



Length: **7 km**

- Commercial operations date: March 31, 2017
- Concession Period: 98 years



Financing Highlights

- Post Financial Closure, **successfully down-sold** senior debt to a wider group of banks:
 - **₹ 1,100 crores** Khed Sinnar Expressway Limited
 - ₹1,440 crores Barwa Adda Expressway Limited
- Refinanced debt in 3 projects (2 Annuity & 1 Toll) by issue of Non Convertible Debentures/term loans

Project Name	Project Type	Total Debt (₹ crore)	Interest saving achieved (bps)
HREL	Annuity	715	282
MBEL	Toll	1,712	202
JRPICL	Annuity	1,730	205

- Raised **₹ 750 crores** at ITNL by issuance of Rated, Listed, Redeemable Non Convertible Debentures
- Long term bank loans/facilities continue to be rated "A" & Short term facilities rated "A1" by CARE, ICRA & India Ratings
- Improving Debt Maturity Profile:

Stand-alone Debt Profile *	FY17	%	FY16	%
Long Term Borrowings	8,566	73.40	6 <i>,</i> 452	65.94
Short Term Borrowings	3,105	26.60	3,333	34.06
TOTAL BORROWINGS	11,671		9,785	

* The results for the year ended March 31, 2016 have been regrouped / restated as per Ind AS and are comparable on like to like basis

Road Sector Opportunity

~11,622 km of awards pending under NHDP

"

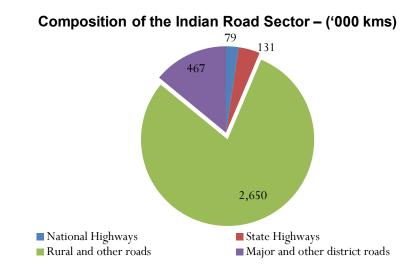
"

Program	To be awarded (in Km)
NHDP-III	1,747
NHDP-IV	6,495
NHDP-V	3,380
Total	11,622

Source: www.nhai.org updated as on February 27, 2017

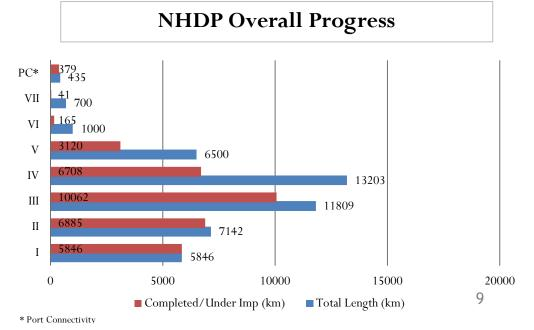
▲IL&FS | Transportation

IL&FS Transportation Networks Limited



Footnote: Data given in point 2 is from 13th Finance Commission

- India's road network increased to **4.2 million km** from 3.3 million km
- Only 25% of National Highways are four/six/eight lane. The NHDP was formed for improving more than 49,260 km of arterial routes of NH network to international standards
- The government has allocated ~₹ 4tn to infrastructure in the Union Budget 2017-2018 and more than half was allocated to transportation
- National highways, which comprise 2% of the total network, carry 40% of the traffic; are overloaded at many places or corridors





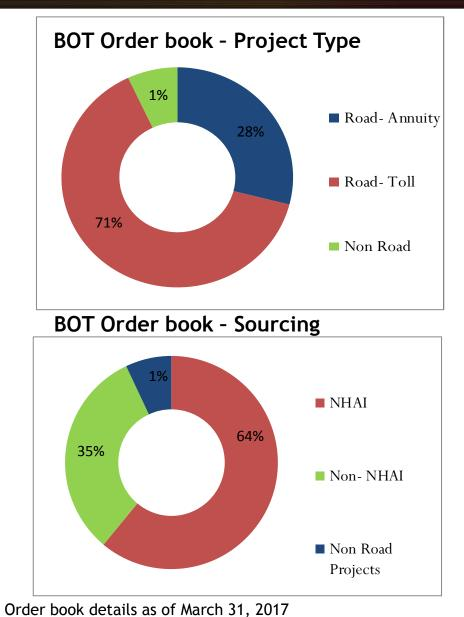
As on May 25, 2017

BID PIPELINE						
	RFP	Stage (Post Qua	lification)	RFQ St	age (Pre Qualifi	cation)**
	Projects	Length (km)	Cost (INR Cr)	Projects	Length (km)	Cost (INR Cr)
NHAI	5	349	8,344	1	124	7,523
MORTH	4	245	3,500	-	-	-
STATE*	12	1,112	19,748	1	701	27,650
Total	21	1,706	31,592	2	825	35,173

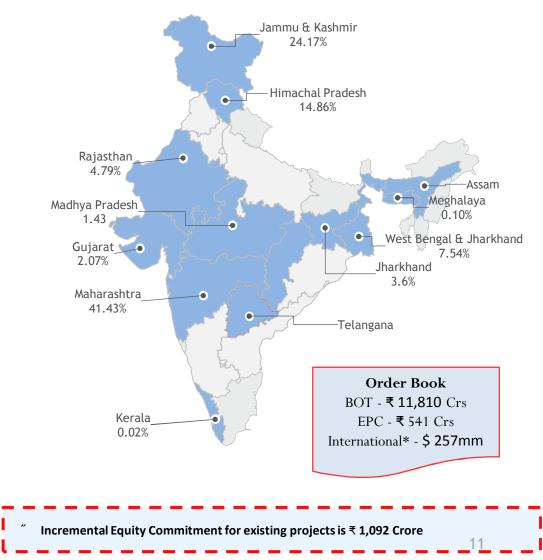
* Projects clubbed under State Authorities include Road, Rail and Metro Rail projects



Order Book: Composition & Spread



BOT Order book - Geographic Spread



* Excludes Elsamex ** Excludes Preference Shares



Profit & Loss Accounts Highlights

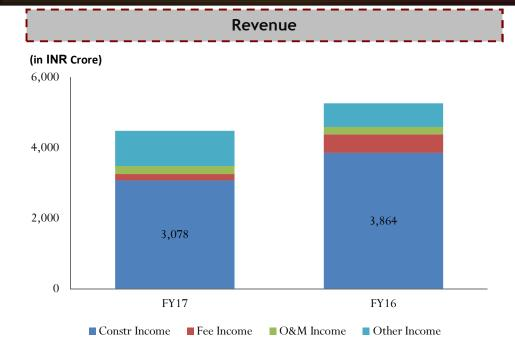
(All figures in INR Crore)

Key Parameters		Consolidated			Standalone		
	FY17	FY16	% Change	FY17	FY16	% Change	
Revenue	7984	8036	-1%	3401	4382	-22%	
Other Income	417	321	30%	1000	669	49%	
EBITDA	3577	2843	26%	1588	1099	45%	
EBITDA Margin	43%	34%		36%	22%		
Interest	3086	2574	20%	1378	1212	14%	
Depreciation	366	196.4	86%	14	9.54	45%	
Profit Before Tax	125	72	73%	196	-123		
PAT (owners share)	149	122	59%	236	-97		

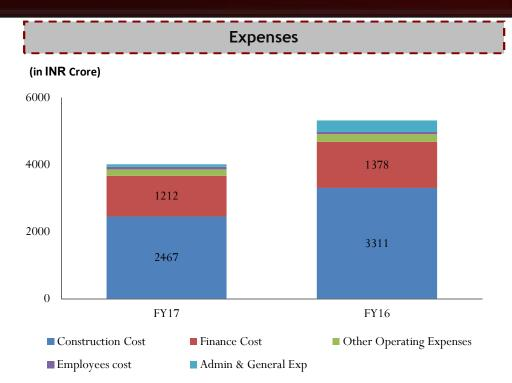
Results for the year ended March 31, 2017 are in compliance with Indian Accounting Standards ("Ind AS") notified by the Ministry of Corporate Affairs. The results for the year ended March 31, 2016 have been regrouped / restated as per Ind AS and are comparable on like to like basis



Standalone Revenue & Expenses



- ["] Revenue from operations is lower on account of lower construction income due to major projects achieving completion and construction work for new projects just commencing coupled with lower fees
- ["] Other operating income includes dividend, interest on loans and profit on sale of investments
- ⁷ Revenue is net of fair value adjustments

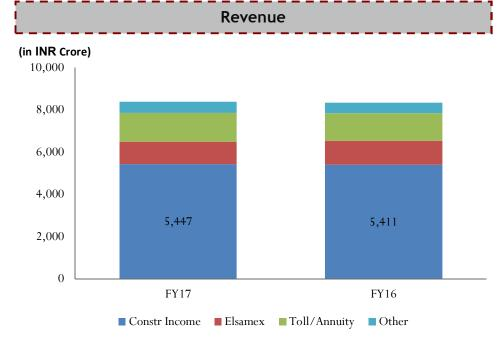


- ["] Lower construction cost on account of savings achieved in execution resulting in improved construction margins and higher EBITDA
- Marginal decline in average cost of borrowings reflected in interest savings in Q4FY17
- Admin & General expenses are net of unwinding for expected credit losses on financial assets



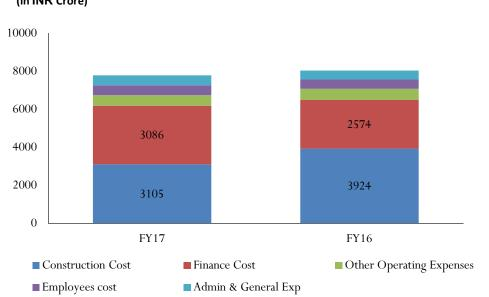
Consolidated Revenue & Expenses

Expenses



- ["] Marginal growth in total Income from operations
- ["] Lower construction income due to major projects achieving completion and construction work for new projects just commencing
- Toll revenue/user fee income for the year has increased by 32% as compared to the previous year on the back of:
 - ["] Good traffic growth in existing projects
 - Full/partial commencement of operation in SBHL and KSEL
 - Traffic growth: Q4FY17 vs Q3FY17 7.5% and FY17 vs FY16 – 5%





- Higher savings in construction cost leading to better construction margins
- Higher financing cost due to additional draw-downs, new capitalizations and IndAS adjustments
- " Effect of refinancing on the interest cost will be fully reflected in FY18
- FY17 EBITDA at ₹ 3,577 crores a growth of 26% on yoy basis
- OCI mainly comprises of FCTR (Foreign Currency Translation Reserves) and cash-flow hedge reserves

Reconciliation – IGAAP to IndAS (Standalone results)

₹ crore

	Profit & Loss	Equity
	Year ended	As at
Particulars	March 31, 2016	March 31, 2016
	(Audited)	(Audited)
Net profit (after tax) / Equity under previous GAAP	173.49	4,309.72
Dividend on Preference shares classified as Finance Costs	(99.92)	NA
Adjustment for recognising revenue at fair value	(216.11)	(216.11)
Provision for expected credit losses on trade receivables	120.94	(149.71)
Provision for expected credit losses on loans and other financial assets	(179.30)	(705.50)
Net loss on fair value of investments in subsidiary and associates	-	(310.12)
Others	0.92	4.93
Deferred tax on above adjustments	102.56	439.49
Net loss (after tax)	(97.42)	-
Other Comprehensive Income (after tax)	(0.13)	-
Total Comprehensive Loss (after tax) / Equity under Ind AS	(97.55)	2,706.23

▲IL&FS Transportation

IL&FS Transportation Networks Limited

Reconciliation – IGAAP to IndAS (Consolidated results)

₹ crore

	Profit & Loss	Equity
	Year ended	As at
Particulars	March 31, 2016	March 31, 2016
Net profit (after tax) / Equity under previous GAAP*	311.54	6,693.35
Proposed equity dividend reversed (including Dividend Distribution Tax)	-	81.30
Preference share with premium	-	(745.73)
Dividend on Preference shares classified as Finance Costs	(99.92)	-
Adjustment for service concession accounting	41.95	(955.72)
Impairment of intangible asset (SCA) in accordance with Ind AS 101	-	(466.00)
Ind AS 109 adjustment on financial assets and liabilities	(147.70)	(202.13)
Adjustment for recognising revenue and cost at fair value on initial recognition	(89.71)	(89.71)
Deferred tax on above adjustments	67.31	11.25
Ind AS adjustments of joint venture and associate companies	(30.59)	(98.22)
Others (including non-controlling interest)	34.06	519.71
Net profit (after tax)	86.94	NA
Other Comprehensive Income (after tax)	67.65	-
Total Comprehensive income (after tax) / Equity under Ind AS*	154.59	4,748.10

▲IL&FS Transportation

IL&FS Transportation Networks Limited

IL&FS Transportation

Revenue Collection on Operational Road Projects

	Not adjusted for ITNL's stake	Average Daily T	oll Collection	(All figures in INR Cr)
Toll Projects under Operation	In Q4 FY 17	In Q3 FY 17	In Q2 FY 17	In Q1 FY 17
GRICL (Gujarat)	0.42	0.41	0.37	0.41
Mega Highways – Rajasthan*	1.00	0.60	0.80	0.80
Mega Highways – Rajasthan II & III*	0.32	0.19	0.25	0.18
Rajkot to Jetpur - Gondal (Gujarat)	0.15	0.16	0.14	0.15
Beawer Gomti (Rajasthan)	0.08	0.09	0.08	0.07
Yu He Expressway	1.31	1.27	1.39	1.32
A4 Autovia (Spain)	0.32	0.30	0.33	0.32
Baleshwar Kharagpur	0.20	0.20	0.17	0.17
Pune Solapur	0.33	0.32	0.29	0.30
NAMEL	0.40	0.38	0.42	0.42
Barwa Adda**	0.21	0.18	0.19	0.20
Moradabad Bareilly	0.49	0.46	0.46	0.55
Warora Chandrapur	0.11	0.12	0.10	0.10
Sikar Bikaner	0.13	0.13	0.09	0.09
Khed Sinnar	0.08			

Operational Annuity Projects	Annuity receivable Per Annum	Per day
Maharashtra Border to Belgaum (Karnataka)	101	0.28
Thirvananthapuram City Roads (Kerala)	38	0.10
East Hyderabad Expressway Limited	67	0.18
Hazaribaugh Ranchi Expressway Limited	128	0.35
Jharkhand Road Project Implementation Company LTD	349	0.96
Jorabat Shillong Expressway Limited	145	0.40
Chenani Nashri Tunnelway Limited	635	1.74

Total Gross Average Daily Collection from toll and annuity has been around INR 9.55 Crore
** Project is under Construction

▲IL&FS | Transportation

IL&FS Transportation Networks Limited

BOT Toll Revenue Growth

Sr.No	Name of the Project	Toll Revenue start date	2012-13	2013-14	2014-15	2015-16	(INR in Crore) 2016-17
1	Ahmedabad Mehsana Road (Gujarat)	Feb-03	107	108	120	129	151
2	Vadodra Halol Road (Gujarat)	Oct-00	107	108	120	129	151
3	Mega Highways - Rajasthan (Ph - I)	Mar-08	166	184	189	223	290
4	Mega Highways - Rajasthan (Ph – II & III)	Oct-11	41	53	60	66	91
5	Rajkot to Jetpur - Gondal (Gujarat)	May-08	46	48	53	54	55
6	Beawer Gomti (Rajasthan)	Aug-10	18	21	23	27	28
7	Baleshwar Kharagpur	Dec -15		43	47	57	63
8	Pune Solapur	Aug -13		37	71	84	107
9	NAMEL	Mar -14		9	145	142	148
10	Barwa Adda	Apr – 14			45	59	67
12	Moradabad Bareilly	Jan -15			38	170	187
13	Warora Chandrapur	Dec -15			10	37	41
14	Sikar Bikaner	Oct -15				16	23
15	Khed Sinnar	Jan -17					7
	Total		467	602	905	1176	1258

Not Adjusted for ITNL stake



Awards & Accolades

Golden Peacock Award



ITNL has been declared as the Winner of **"Golden** Peacock Award for Corporate Social Responsibility" for the year 2016 **Tunnelling Project of the Year**



Tunnelling Association of India (TAI) has conferred the **"TAI Tunnelling Project of the Year Award"** to ITNL for execution of **CNTL**

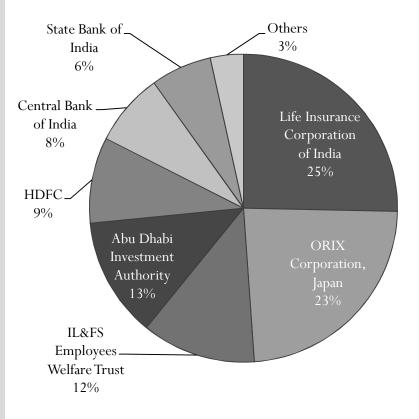
IL&FS Transportation

IL&FS - Strong Parentage

IL&FS Overview

- Incorporated in 1987 as a JV between the Central Bank of India (CBI), Housing Development Finance Corporation Limited (HDFC) and Unit Trust of India (UTI) to commercialize infrastructure projects and work with public & private sector project sponsors
 - Offers a full range of financial, project development and management services including investment banking, project financing, project development, management and implementation, asset management, corporate advisory and back office services through Group companies
 - Identifies need-driven projects including roads, bridges, power, ports, water supply, area development which can be commercially viable and works on structural / financial solutions to enhance project viability
- Has expertise across diverse sectors such as transportation, area development, cluster development, finance, power, ports, water and waste management, urban infrastructure, environment, education and tourism
 - Track record of promoting and financing public infrastructure projects in India for over 25 years
- Strategic relations with Governments of 17 states across India and ongoing relationships with various departments of the Central Government
 - Benefits to ITNL in negotiating bilateral contracts with state and central government entities when such bodies are seeking customized proposals

Our Parent Shareholding IL&FS Shareholding





Experienced Board of Directors

Independent Directors

Non-Independent Directors

Name	Designation / Background
Mr Deepak Dasgupta	Chairman; Former Chairman, NHAI
Mr RC Sinha	Former Vice Chairman & MD, Maharashtra Airport Development Company Limited
Mr HP Jamdar	Former Principal Secretary, Government of Gujarat
Ms Neeru Singh	Former Indian Administrative Officer

Name	Designation
Mr Ravi Parthasarthy	Chairman, IL&FS
Mr Hari Sankaran	Vice Chairman and MD, IL&FS
Mr Arun K Saha	Joint Managing Director & CEO, IL&FS
Mr Pradeep Puri	Former Indian Administrative Officer
Mr K Ramchand	Managing Director
Mr Mukund Sapre	Executive Director



Key Managerial Personnel

K. Ramchand Managing Director	He has over 32 years of experience in urban and transport infrastructure development sector
Mukund Sapre Executive Director	He has over 28 years of experience in the industry
Harish Mathur Technical Director	Has over 33 years of experience in various road construction projects
Dilip Bhatia Chief Financial Officer	He has over 24 years of experience in Finance, Operations, investor relations and Business development.
S C Mittal Chief Executive	He has over 30 years of experience in the industry
Krishna Ghag VP & Company Secretary	He has over 30 years of experience in the industry. He is the compliance officer, legal adviser, Company Secretary and Head – Investor Relations

Road Projects



Name of Project	North Karnataka Expressway Limited (NKEL)	West Gujarat Expressway Limited (WGEL)	Noida Toll Bridge (NTBCL)	Vadodara Halol Toll Road (GRICL)	Ahmedabad - Mehsana Road (GRICL)
Authority	NHAI	NHAI	NOIDA	Govt. of Gujarat	Govt. of Gujarat
State	Karnataka	Gujarat	Delhi & Noida	Gujarat	Gujarat
Concession Type	Annuity	Toll	Toll	Toll	Toll
Project (Lane Km)	472	389	60	5	23
Project Cost (Rs Cr)	600	276	589	4	66
Debt Outstanding as at March 31, 2017 (Rs. Cr) (Long Term)	102	131.6	45	2	80
GRANT (Rs. Cr)	-	18 (Premium)	-		-
Date of Commencement of Commercial Operation	July 19, 2004	March 17, 2008	Feb 07, 2001	Oct 24, 2000	Feb 20, 2003
Concession Period	17.5 years	20 Years	30 years (extendable)	30 years (extendable)	30 years (extendable)
Description	4 laning of the section of the Belgaum to Maharashtra Border on BOT (Annuity) basis	Widening / Improvement of the Rajkot – Jeptur - Gondal Section from 2 Iane to 4 Iane; on National Highway No. 8 B in state of Gujarat	Development of a toll bridge and approach roads connecting Delhi to NOIDA on BOT basis	Development of Vadodara Halol road SH 87 with service road in the state of Gujarat on BOOT Basis	Development of Ahmedabad Mehsana Road (SH-41 and 133) in the state of Gujarat on BOOT Basis 24



Name of Project	Thiruvananthapuram City Roads (Phase I & II) (TRDCL)	Narketpally - Addanki (NAMEL)	Mega Highways Project Rajasthan (RIDCOR) Phase I & II
Authority	KRFB	Govt. of Andhra Pradesh	Govt. of Rajasthan
State	Kerala	Andhra Pradesh	Rajasthan
Concession Type	Annuity	Toll	Toll
Project (Lane Km)	119.47	888	2705
Project Cost (Rs Cr)	360 (Total TRDCL Cost)	1910	2255
Debt Outstanding as at March 31, 2017 (Rs. Cr) (Long Term)	83 (Total TRDCL Debt)	1018	2184
GRANT (Rs. Cr)	-	467	215 (Interest free loan from GOR)
Date of Commencement of Commercial Operation	Phase I - Nov 15, 2006 Phase II - Feb 22. 2012	Provisional Completion Certificate – 2 Jan 2014	Various Dates
Concession Period	17.5 Years	24 years	32 Years
Description	Thiruvananthapuram City Roads Improvement Project	4-Laning of Narketpally – Addanki – Medarametla Road (SH-2) in Andhra Pradesh on DBFOT (Toll) basis	Improvement of following project road stretches - Phalodi to Ramji ki Gol, Hanumangarh to Kishangarh, Alwar to Sikandra, Lalsot to Kota and Baran to Jhalawar of Phase I & Alwar to Bhiwadi Arjunsar to Pallu Hanumangarh to Sangaria Jhalawar to Jhalawar Road Khushkheda to Kasola Chowk of phase II



Name of Project	East Hyderabad Expressway Ltd (EHEL)	Jharkhand Accelerated Road Development Programme (JRPICL)	Hazaribagh Ranchi Expressway Limited (HREL)	Pune Sholapur Road Development Company Limited (PSRDCL)
Authority	HUDA	GOJ	NHAI	NHAI
State	Andhra Pradesh	Jharkhand	Jharkhand	Maharashtra
Concession Type	Annuity	Annuity	Annuity	Toll
Project (Lane Km)	173	664	319	571
Project Cost (Rs Cr)	472	2553	1132	1963
Debt Outstanding as at March 31, 2017 (Rs. Cr) (Long Term)	118	2094	739	1102
GRANT (Rs. Cr)	78	-	-	285
Date of Commencement of Commercial Operation	March-2011	RRR- 21 September, 2012 RPR I – 12 October, 2012 RPR II- April 2014 AdityaPur Kandra – 31 Jan 2013 CKC – 30 Nov 2014	Sept 2012	PCC on Aug 23, 2013 COD on Feb 3, 2016
Concession Period	15 Years	RRR- 17.5 Year RPR I – 17.5 Year RPR II – 17.5 Year AdityaPur Kandra –15.75 Year CKC – 18.3 Year	18 Years	20 Years
Description	8 – Laning Outer Ring Road in Hyderabad from Pedda Amberpet to Bongulur on BOT (Annuity) basis	Improvement works of Jharkhand Roads - Ranchi Ring Road - Ranchi Patratu -Four Laning of Adityapur-Kandra and Patratu to Ramgarh Road - Two lanning of Chaibasa Kandra Chowka	4 Ianing of Hazaribagh – Ranchi Section Of NH-33 in State Of Jharkhand On BOT (Annuity) Basis	4 Ianing of Pune - Sholapur Section of NH-9 from in the state of Maharashtra under NHDP phase III on DBFOT basis. 26



Name of Project	Beawar Gomti Road (IRIDCL)	Moradabad to Bareilly (MBEL)	Chandrapur Warora (WCBTRL)	Sikar Bikaner
Authority	Department of Road Transportation and Highways, GOI	NHAI	PWD, Maharashtra	PWD, Rajasthan
State	Rajasthan	Uttar Pradesh	Maharashtra	Rajasthan
Concession Type	Toll	Toll	Toll	Toll
Project (Lane Km)	248	522	275	540
Project Cost (Rs Cr)	351	3066	689	901
Debt Outstanding as at March 31, 2017 (Rs. Cr) (Long Term)	163 (For IRIDCL I & II)	1030	331	398
GRANT (Rs. Cr)	39	443	176	247
Date of Commencement of Commercial Operation	Oct-2009	Jan - 2015	Dec - 2014	Oct 2015
Concession Period	30 Years	25 years	30 years	25 years
Description	Widening of 2-lane road to 2- lane + Paved Shoulder in Beawar – Gomti Section of NH- 8 in the State of Rajasthan on DBFOT (Toll) Basis	4 Laning Of Moradabad Bareilly Section in Uttar Pradesh	4 Laning of Warora Chandrapur Ballarpur Bamni road in Maharashtra on DBFOT basis	Development and Operation of Two laning of Sikar Bikaner Section in Rajasthan 27

▲IL&FS | Transportation

IL&FS Transportation Networks Limited


Name of Project	Jorabat Shillong (JSEL)	Baleshwar Kharagpur Road (BKEL)	Mega Highways Project, Rajasthan (RIDCOR) III	Thiruvananthapuram City Roads (Phase II & III) (TRDCL)
Authority	NHAI	NHAI	Govt. of Rajasthan	KRFB
State	Assam & Meghalaya	West Bengal & Orissa	Rajasthan	Kerala
Concession Type	Annuity	Toll	Toll	Annuity
Project (Lane Km)	262	477	362	39
Project Cost (Rs Cr)	824	660	449	Included in TRDCL Cost Above
Debt Outstanding as at March 31, 2017 (Rs. Cr) (Long Term)	650	482	298	Included in TRDCL Loan Above
GRANT (Rs. Cr)	-	35 (Premium)	127 (Interest Free Loan from GOR)	119 (Award)
Date of Commencement of Commercial Operation	Jan 2016		June 2016	May 2016
Concession Period	20 years	24 years	32 years	15 years
Description	(Barapani) section of NH-40 in	Construction of New Structures & Repair of existing Four Lane NH from Kharagpur to Baleshwar (NH-60) in Orissa and West Bengal on DBFOT (Toll) Basis	project road stretches aggregating 181.07 km - Mathura	Thiruvananthapuram City Roads Improvement Project 28
				20

IL&FS Transportation

Name of Project	Chennani - Nashri (CNTL) Khed Sinnar	
Authority	NHAI	NHAI
State	Jammu & Kashmir	Maharashtra
Concession Type	Annuity	Toll
Project (Lane Km)	38	557
Project Cost (Rs Cr)	5269	2015
Debt Outstanding as at March 31, 2017 (Rs. Cr) (Long Term)	3942	1129
GRANT (Rs. Cr)	-	297
Date of Commencement of Commercial Operation	March 2017	Jan 2017
Concession Period	20 years	20 years
Description	4 Lanning of Chenani to Nashri section of NH-1A including 9 Km long tunnel on DBFOT (Annuity) basis in Jammu and Kashmir	Four-Laning of Khed -Sinnar Section of NH-50 from 42.000 km to 177.000 km in the State of Maharashtra under NHDP Phase IV B on DBFOT Basis
		29



Status – Project under Construction



Constructed To be Constructed * Appointed date to be finalized

Indicates Physical Progress



Project Development / Construction

Name of Project	Kiratpur Ner Chowk (KNEL)	Barwa Adda Panagarh	Beawer Gomti (Additional)
Authority	NHAI	NHAI	MoRTH
State	Himachal Pradesh	Jharkhand & West Bengal	Rajasthan
ВОТ Туре	Toll	Toll	Toll
Project (Lane Km)	327	727	216
Project Cost (Rs Cr)	2291	2452	1387
Debt Outstanding as at March 31, 2017 (Rs. Cr) (Long Term)	1296	1629	Included in IRIDCL loan above
GRANT (Rs. Cr)	135	42 (Premium)	39
Appointed Date	Nov-2013	April-2014	Financial closure pending
Expected Construction Completion Date	Feb-2018 IE Recommended Extension of Time by 15 Months	October-2016 IE Recommended revised completion time to December 2017	-
Concession Period	28 years	20 years	30 Years
Description	Four laning of Kiratpur-Ner Chowk section of NH 21 in Himachal Pradesh on BOT (Toll)	Six-Laning of Barwa-Adda-Panagarh Section of NH-2 including Panagarh Bypass in the States of Jharkhand and West Bengal.	Four laning of existing two lane section on the Beawar Gomti section of National Highway No.8 in Rajasthan 31



Project Development / Construction

Srinagar Sonmarg Tunnelway Limited	Fagne – Gujarat / Maharashtra Border	Amravati – Chikhli
BRO	NHAI	NHAI
Jammu & Kashmir	Maharashtra	Maharashtra
Annuity	Toll	Toll
34	698	970
3289	1886	2288
118	Financial Close yet to be achieved	Financial Close yet to be achieved
-	245	183
May 2015	Nov 2016	Nov 2016
April 2020	May 2019	May 2019
20 years	19 years	19 years
Morh including approaches tunnel on National	Four-laning of Fagne – Gujarat / Maharashtra Border (Package - III) section of NH-6 in the State of Maharashtra from kilometer 510.000 to kilometer 650.794	Four-laning of Amravati - Chikhli (Package - I) section of NH-6 in the State of Maharashtra from Kilometer 166.000 to Kilometer 360.000. 32
	BRO Jammu & Kashmir Annuity 34 3289 118 118 - May 2015 April 2020 20 years Construction, Operation and Maintenance of Z- Morh including approaches tunnel on National Highway No. 1 (Srinagar Sonmarg Gumri Road)	BRONHAIJammu & KashmirMaharashtraAnnuityToll3469832891886118Financial Close yet to be achieved-245May 2015Nov 2016April 2020May 201920 years19 yearsConstruction, Operation and Maintenance of Z Morh including approaches tunnel on National Highway No. 1 (Srinagar Sonmarg Gumri Road)



Project Development / Construction

Name of Project	•GRICL Rail Bridge Development Company Ltd. (GRBDCL)	RRR Section 2
Authority	Government of Gujarat	GoJ
State	Gujarat	Jharkhand
ВОТ Туре	Annuity	Annuity
Project (Lane Km)	34	160
Project Cost (Rs Cr)	251	640
Debt Outstanding as at March 31, 2017 (Rs. Cr) (Long Term)	-	89
GRANT (Rs. Cr)	Nil	Nil
Appointed Date	-	Feb 2016
Expected Construction Completion Date	-	August 2018
Concession Period	17.5 years	17.5 years
Description	Development of ROBs in Lieu of Level Crossings Having TVU>100000 in State of Gujarat on Cost Sharing Basis Through Concession on BOT Annuity Basis	Six laning of Ranchi Ring Road, Section VII from Kathitanr to Karma comprising of 23.575 Kms.
		33

▲IL&FS | Transportation

IL&FS Transportation Networks Limited

Glossary

Acronym	Full Form	
IL&FS	Infrastructure Leasing and Financial Services	
ITNL	IL&FSTransportation Networks Limited	
SPV	Special Purpose Vehicle	
BOT	Build Operate Transfer	
HUDA	Haryana Urban Development Authority	
COD	Commercial Operation Date	
NHDP	National Highway Development Plan	
SARDP	Special Accelerated Development Programme	
RFP	Request for Proposal	
RFQ	Request for Qualification	
NHAI	National Highway Authority of India	
MoRTH	Ministry of Road Transport and Highways	
PSRDCL	Pune Sholapur Road Development Company Limited	
MBEL	Moradabad Bareilly Expressway Limited	
NAMEL	Narketpally Addanki Medermetala Expressway Limited	
JSEL	Jorabat Shillong Expressway Limited	
RMGL	Rapid MetroRail Gurgaon Limited	
RMGSL	Rapid MetroRail Gurgaon South Limited	34



Glossary

Acronym	Full Form
JARDP/JRPICL	Jharkhand Accelerated Road Development Programme / Jharkhand Road Projects Implementation Company Limited
RPR II (Part of JRPICL I)	Patratu Dam – Ramgarh Road
CKC (Part of JRPICL II)	Chaibasa Kandra Chowka Road
CNTL	Chenani Nashri Tunnelway Limited
WCBTRL	Warora Chandrapur Ballarpur Toll Road Limited
TRDCL	Thiruvananthapuram Road Development Company Limited
MPBCDCL	Madhya Pradesh Border Checkpost Development Company Limited
RIDCOR	Road Infrastructure Development Company of Rajasthan Limited
JU (Part of RIDCOR II)	Jhalawar to Ujjain
RB / MB (Part of RIDCOR III)	Rawatsar — Nohar — Bhadra Road / Mathura (UP Border) — Bhadoti Road
BKEL	Baleshwar Kharagpur Expressway Limited
SBHL	Sikar Bikaner Highway Limited
KNC	Kiratpur Ner Chowk Expressway Limited
BAEL	Barwa Adda Expressway Limited
KSEL	Khed Sinnar Expressway Limited
K-SHIP	Karanatka State Highway Improvement Project
EBITDA	Earning Before Interest, Tax, Depreciation & Amortization

▲IL&FS | Transportation

IL&FS Transportation Networks Limited

Glossary

Acronym	Full Form	
NKEL	North Karnataka Expressway Limited	
APEL	Andhra Pradesh Expressway Limited	
HREL	Hazirabagh Ranchi Expressway Limited	
EHEL	East Hyderabad Expressway Limited	
GRICL	Gujarat Road and Infrastructure Company Limited	
WGEL	West Gujarat Expressway Limited	
NTBCL	Noida Toll Bridge Company Limited	
IRIDCL	ITNL Road Infrastructure Development Company Limited	
VNIL	Vansh Nimay Infraprojects Limited	
IRL	IL&FS Rail Limited	
SSTL	Srinagar Sonmarg Tunnelway Limited	
IRIT	ITNL Road Investment Trust	
IOPL	ITNL Offshore Private Limited	
ROE	PAT / Average Net worth	
ROCE	EBIT / Average Capital Employed	
EBITDA	Total Revenue+ Other Income – Operating Expense	
Capital Employed	Networth + long term borrowings + Current Maturities of long term debt + short term borrowings	
Networth	Shareholder's Fund (as per financial)	36

Thank You



KEFS | Transportation

IL&FS Transportation Networks Limited The IL&FS Financial Centre C-22, G Block, Bandra Kurla Complex Bandra (East), Mumbai - 400 051

Board:	+91 22 2653 3333
Fax:	+91 22 2652 3979
Email:	itnlinvestor@ilfsindia.com